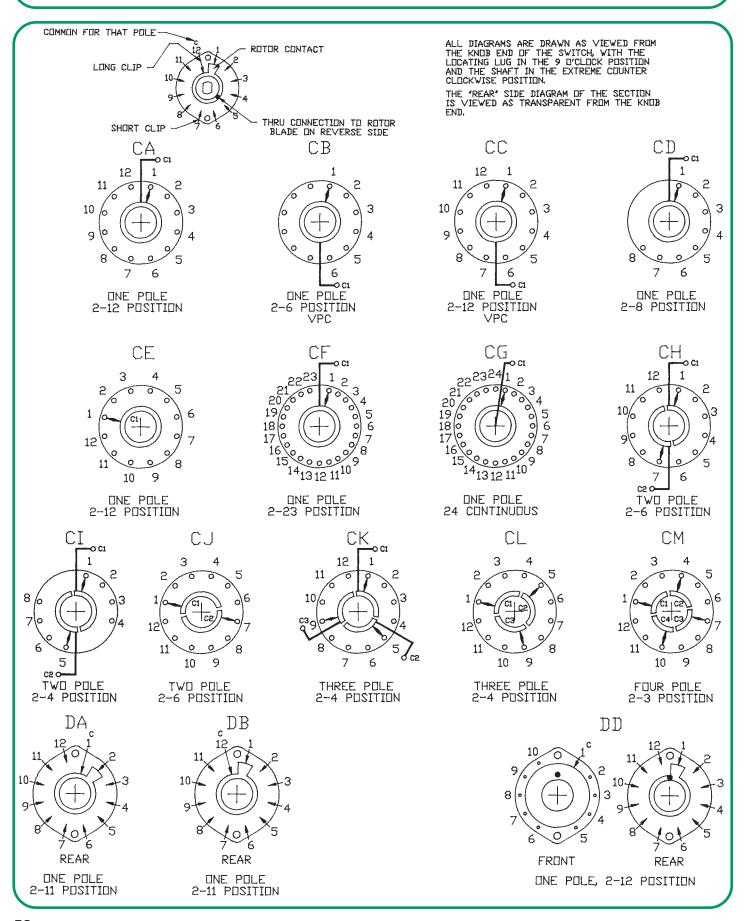
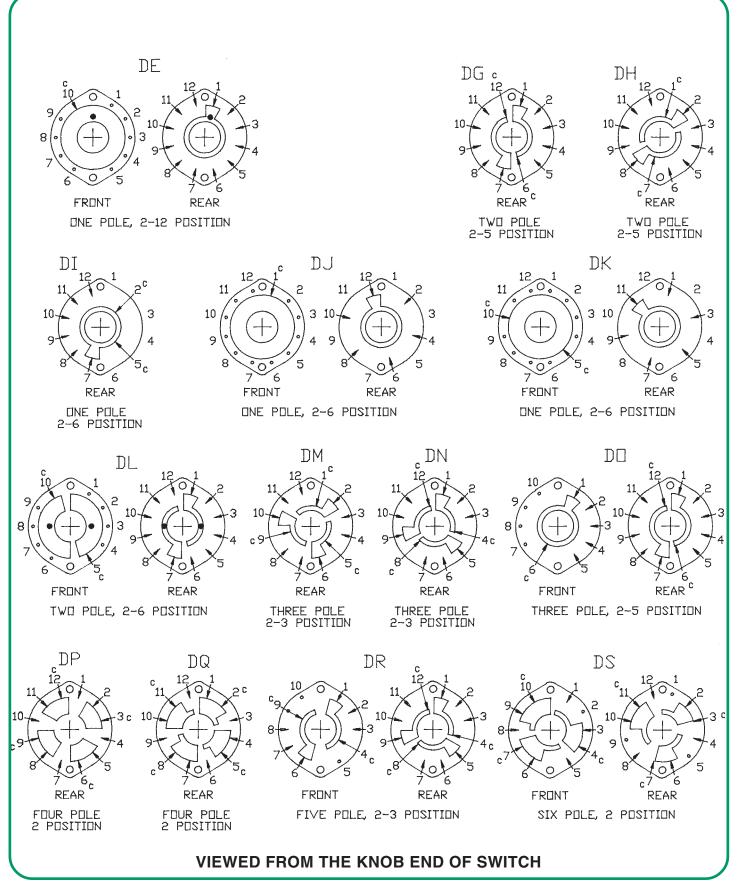
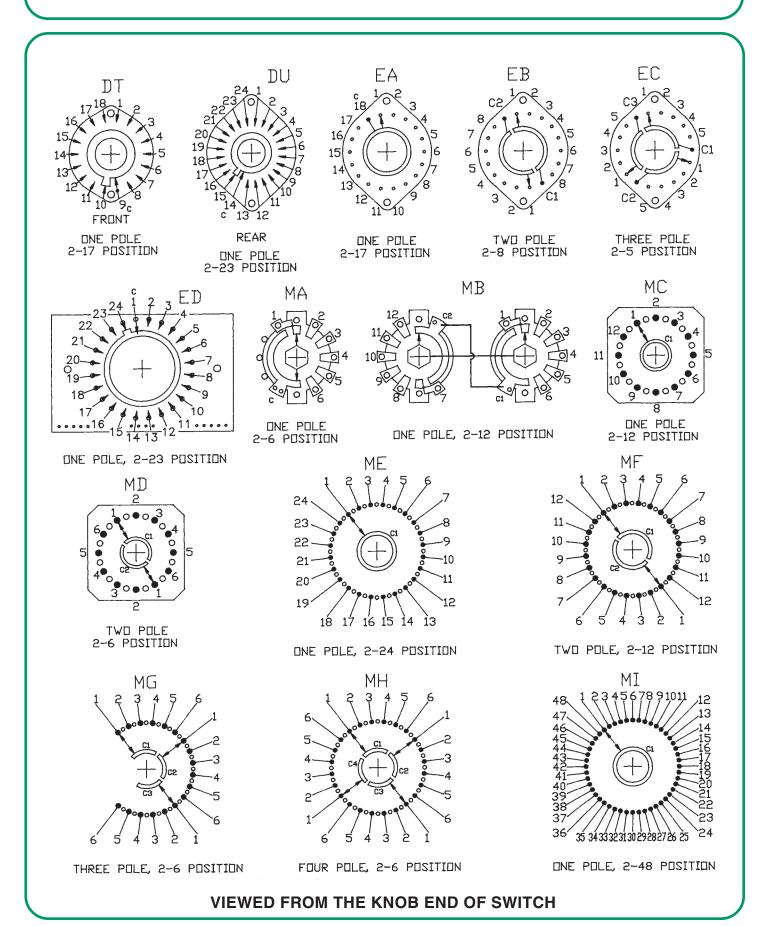
FIGURES/CIRCUIT DIAGRAMS



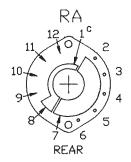
FIGURES/CIRCUIT DIAGRAMS



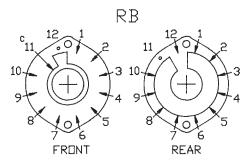
FIGURES/CIRCUIT DIAGRAMS



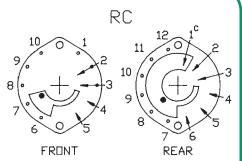
REFERENCE FIGURES/CIRCUIT DIAGRAMS



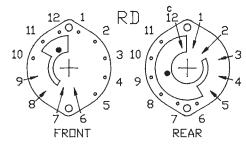
ONE POLE, 2-5 POSITION.
UNUSED CLIPS ARE PROGRESSIVELY
SHORTED BY SEPARATE CONTACT
WITH CW ROTATION.



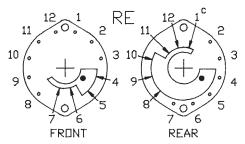
TWO POLE, 2-11 POSITION ALL UNUSED CLIPS CONNECTED AND SHORTED OUT.



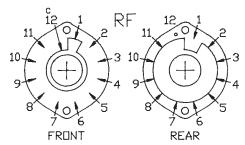
ONE POLE, 2-10 POSITION, NINE ACTIVE CLIPS, ALL OPEN IN FULL CCW POSITION AND PROGRESSIVELY PICKED UP AND SHORTED TO COMMON CONTACT WITH CW ROTATION.



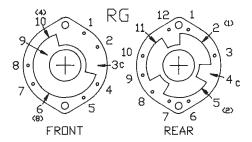
ONE POLE, 2-10 POSITION. NINE ACTIVE CLIPS, ALL OPEN IN FULL CCW POSITION AND PROGRESSIVELY PICKED UP AND SHORTED TO COMMON CONTACT WITH CW ROTATION.



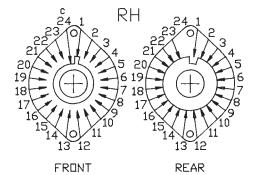
ONE POLE, 2-10 POSITION. NINE ACTIVE CLIPS, ALL SHORTED TO COMMON CONTACT IN FULL CCW POSITION AND PROGRESSIVELY OPENED AND DROPPED WITH CW ROTATION.



TWO POLE, 2-11 POSITION ALL UNUSED CLIPS CONNECTED AND SHORTED OUT



BCD OR COMPLEMENT



TWO POLE, 2-23 POSITION. ALL UNUSED CLIPS CONNECTED AND SHORTED OUT.

VIEWED FROM THE KNOB END OF SWITCH